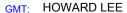


## MONTHLY MEMBERSHIP PROGRESS REPORT

District 105 W

Results as of: 2/28/2014

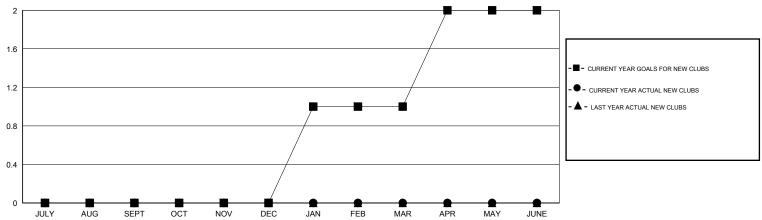


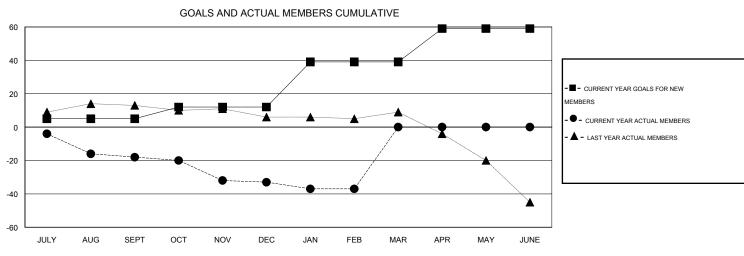
## LOCATION ENGLAND

GMT CA 4

Clubs  RESULTS FOR 2013-2014					Members  RESULTS FOR 2013-2014				
JULY/AUG/SEPT	0	0	0	0	JULY/AUG/SEPT	5	12	30	-18
OCT/NOV/DEC	0	0	0	0	OCT/NOV/DEC	7	5	20	-15
JAN/FEB/MAR	1	0	0	0	JAN/FEB/MAR	27	16	20	-4
APR/MAY/JUNE	1	0	0	0	APR/MAY/JUNE	20	0	0	0

## GOALS AND ACTUAL NEW CLUBS CUMULATIVE





DROPPED CLUBS: 0	21 CLUBS OF 49 ADDED 1 OR MORE NEW MEMBERS	GENDER DISTRIBUTION  MALE 790 (79.32%)		
DROPPED MEMBERS		FEMALE	206 (20.68%)	
DECEASED 9 CLUB CANCELLED 0 OTHER 61	CLICK HERE FOR HEALTH ASSESSMENT DATA	FAMILY UNIT MEMBERS HEAD OF HOUSEHOLD		
TOTAL 70		NON-HEAD OF HOUSEHOLE	D 55	